

FEBRUARY 2025 SIGN IN SHEET

BY 123 LEARN CURRICULUM





Sheets With and Without Temperature Space

Sign in sheets for February. (2 different templates). Print up the ones you would like to use for the month and place in a 3-ring binder.









THANK YOU for downloading this product. I hope you enjoy it as much as I did creating it! I value your feedback, so please don't hesitate to contact me if you have any questions.

If you like this download, please let me know by leaving feedback for my online store. It helps not only me but other teachers that are looking for a good quality product.

Thank you again!

Jean JeanieB506@aol.com

Copyright © 2025 by Jean Lang - All rights reserved by author. Purchase of this item or free download entitles the purchaser the right to product for personal and classroom use only. Posting this item in whole or in part on the Internet in any form is strictly prohibited and is a violation of the Digital Millennium Act (DMCA).

Please be fair and don't share!

CLICK TO CONNECT...
















Hint on printing:

To save on ink - change your print quality on your printer to fast.

To do:

Click print - properties - change print quality from standard to fast.

This will give you a lower quality page but will save on ink.










DOCUMENT CREATED BY: JEAN LANG

123 LEARN CURRICULUM

GRAPHICS USED:













Use the following sheet is you would like to have a February cover sheet for your sign in book

You have the option of personalizing the front cover by typing your childcare / preschool name in the blue box before printing. (The blue box will not show up when printing).

You also have the option of having the cover sheet with no childcare / center name. Print up the one you would like to use for the month.

Print up on white card stock and place in your front pocket of your 3-ring binger.

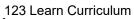
(Please note: On the free download page there are also 4 seasonal sign in book cover sheets. You can use one of those also to use as a cover for your sign in book).



FEBRUARY 2025 SIGN IN









FEBRUARY 2025 SIGN IN





123 Learn Curriculum

Monthly Sign In Sheets

- Following 2 templates. With and without clipart.
 Sheets have blue boxes on them.
- You can use these to type directly onto the form.
 Type in the name of child in the blue box, hours and days closed.
- Print up. Blue boxes will not show up when you print.



Contracted hours _____ to ____



F E B R U A R Y

| Name | |
|------|--|
| Name | |
| Name | |



Contracted hours ______ to _____

F E B R U A R Y

2025

| Day | Time In | Sign | Time Out | Sign | Temperature |
|-----|---------|----------|-------------|------|-------------|
| 1 | | Week-End | | | |
| 2 | | Week-End | | | |
| 3 | | | | | |
| 4 | | | | | |
| 5 | | | | | |
| 6 | | | | | |
| 7 | | | | | |
| 8 | | Week-End | | | |
| 9 | | Week-End | | | |
| 10 | | | | | |
| 11 | | | | | |
| 12 | | | | | |
| 13 | | | | | |
| 14 | | | | | |
| 15 | | Week-End | | | |
| 16 | | Week-End | | | |
| 17 | | | | | |
| 18 | | | | | |
| 19 | | | | | |
| 20 | | | | | |
| 21 | | | | | |
| 22 | | Week-End | | | |
| 23 | | Week-End | | | |
| 24 | | | | | |
| 25 | | | | | |
| 26 | | | | | |
| 27 | | | | | |
| 28 | | | | | |

Daily Sign In Sheets

- You have 2 templates of daily sign in sheets. The following sheets have blue boxes on them.
- You can use these to type directly onto the form. Type your name of your childcare or daycare in the first blue box.
- Second box put the month, day and year.
- In blue boxes under child's name, type in each child in your program.
- Print up. Blue boxes will not show up when you print.

| Date |
|------|
| |

| Child's Name | Time In | Signature | Time Out | Signature |
|--------------|---------|-----------|----------|-----------|
| | | | | |
| | | | | |
| | | | | |
| | | | | |
| | | | | |
| | | | | |
| | | | | |
| | | | | |
| | | | | |
| | | | | |
| | | | | |
| | | | | |
| | | | | |
| | | | | |
| | | | | |
| | | | | |
| | | | | |
| | | | | |
| | | | | |
| | | | | |
| | | | | |
| | | | | |
| | | | | |
| | | | | |





| | Date |
|-------------|------|
| | |

| Child's Name | Time In | Signature | Time Out | Signature | Temp. |
|-----------------|------------|-----------|-------------|-----------|-------|
| | | | | | |
| | | | | | |
| | | | | | |
| | | | | | |
| | | | | | |
| | | | | | |
| | | | | | |
| | | | | | |
| | | | | | |
| | | | | | |
| | | | | | |
| | | | | | |
| | | | | | |
| | | | | | |
| | | | | | |
| | | | | | |
| | | | | | |
| | | | | | |
| | | | | | |
| | | | | | |
| | | | | | |
| | | | | | |
| | | | | | |
| | | | | | |
| | | | | | |
| | | | | | |

